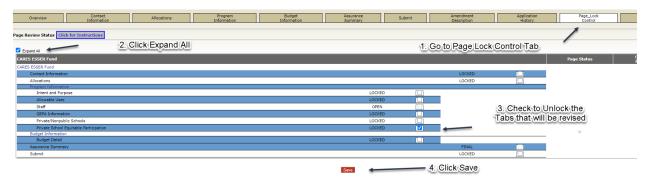
## ESSER Private Schools Equitable Amount – Updated September 25, 2020

Steps to Amend or Revise the ESSER Application on GMS

Create an Amendment to the ESSER application by clicking the Amend button. (Open original application if it hasn't been approved.)



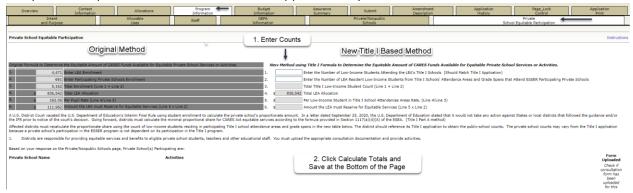
Go to the Page Lock Control tab and unlock the Private School Equitable Participation section and any other tabs that the LEA will need to revise; ie. Intent and purpose. Then click Save.



Go to Private School Participation Table and enter the low-income student counts from the LEA's Title I School Attendance Areas for resident low-income students attending Private Schools in the same grade span. For convenience the attached table shows the low-income student counts from the Consolidated Application's Participating Title I School Selection Section. The LEA may choose to use the count from either the SY 2019-20 or the SY 2020-21 applications.

Please note that the Nonpublic count from the Title I application may not include all relevant low-income students since participation in the Title I program is not a prerequisite to participate in the ESSER Program. Also, if the private school does not participate in the NSLP, the district may need to reference the attached Title I guidance in order to determine a method for identifying low income students in private schools.

The public and private count dates should be approximately the same time.



Enter Revised Private School descriptions if necessary. Upload the updated consultation form.

Private School Name	Activities				Form ploaded
D <sub>2</sub>			Upload updated Consultation Forms at bottom of Tab	0000	Check if nsultation form has been uploaded for this school.
John Paul II Elementary School	Describe the services/assistance the LEA will provide to the private school's studies will provide the fund	ents and teachers. (144 of 2000 maximum characters used)  1 virtual literacy and numeracy offenings.		50	school.
	Describe the services/es	of 2000 maximum characters used)			
Mitchell Christian School				d	

If the LEA has Participating Out of District Private Schools enter the information in the section at the bottom of the Private School Equitable Participation tab.



Upload Updated Consultation Forms for all private schools and Save Page.




Revise the Intent and Purpose, Allowable Uses, Budget Information Tabs as needed and then Submit.



The LEA's public low-income count can be found in the Consolidated Application Title I School Section Step 4 identifying participating Title I School Attendance Areas.

Please note that the Nonpublic count may not include all relevant low-income students. The count of low-income students in private schools may not reflect the students in private schools that chose not to participate in the Title I Program. Participation in the Title I program is not a prerequisite for participation in the ESSER Program.

## **Consolidated Application Title I School Selection Step 4 Example**



The following chart, Attachment 1, has this information summed up for you.

## ATTACHMENT 1

Consolidated Application - Title I Part A Section

School Selection Tabs Step 1 and Step 4

Participating Title I Attendance Centers Low-Income Student Counts

\* Note: Nonpublic school totals may not include all the attendance area resident low-income students. Nonpublic schools not participating in the Title I Program may not have provided counts. Also District may need to obtain alternative count if nonpublic school does not participate in the NSLP. Date of nonpublic count should be approximately the same as the LEA's count date.

	Grant Year:2019-2020			Grant Year:2020-2021		
	Public Low Income Student	NonPublic Low Income Student		Public Low Income Student	NonPublic Low Income Student	
District	Total	Total *	Date of Count	Total	Total *	Date of Count
Aberdeen	777	28	03/29/2019	745	25	03/27/2020
Armour	45	1	10/02/2018	48	1	10/01/2019
Brandon Valley	339	1	05/29/2019	182	0	05/29/2020
Brookings	346	2	10/31/2018	386	3	10/31/2019
Chamberlain	415	165	09/28/2018	393	175	09/30/2019
Corsica-Stickney	41	5	05/17/2019	50	4	05/20/2020
Dell Rapids	68	8	10/31/2018	76	0	10/31/2019
Freeman	41	0	04/30/2019	104	0	04/29/2020
Harrisburg	125	2	05/14/2019	124	6	03/04/2020
Huron	1198	70	06/06/2019	1363	61	05/28/2020
Madison Central	174	3	10/31/2018	158	4	10/01/2019
McCook Central	48	7	05/16/2019	50	1	03/30/2020
Milbank	177	8	05/23/2019	163	11	05/12/2020
Mitchell	1340	17	10/01/2018	576	15	10/31/2019
Northwestern Area	29	14	10/31/2018	25	13	10/31/2019
Oglala Lakota County	1327	238	04/15/2019	1423	380	03/12/2020
Pierre	460	9	04/26/2019	450	7	05/01/2020
Platte-Geddes	134	21	09/28/2018	126	25	09/27/2019
Rapid City Area	3331	41	03/31/2019	2990	36	03/31/2020
Sioux Falls	3019	32	01/04/2019	2973	32	01/14/2020
Sioux Valley	68	0	05/06/2019	58	0	06/30/2020
Todd County	1969	54	04/01/2019	2072	54	04/01/2020
Tri-Valley	141	0	04/10/2019	114	0	04/30/2020
Vermillion	297	9	05/22/2019	345	10	05/29/2020
Watertown	655	7	05/01/2019	421	21	05/29/2020
Yankton	567	13	03/13/2019	548	22	09/27/2019