

Public Report Card Navigation Guide 2021-2022

## Contents

Public Report Card Access	3
Navigating the system	4
District Report Cards	4
School Report Cards	11
State Report Card	13
Questions	14

## **Public Report Card Access**

Public Report cards are generated to allow access to data that have been checked to remove any personally identifiable information. If group sizes are too small to report, an asterisk \* is used to indicate the data are suppressed.

To access the public report cards for districts and schools, go to <u>https://sdschools.sd.gov</u>. This takes users to the school finder page. From there, users can navigate to report cards by clicking on any of the highlighted areas-school, district or state-or by typing in the name of a district or school in the search box. Past year report cards are available along with data download reports from the top right side of the school finder page.



# Navigating the system

### **District Report Cards**

When navigating the District Report Card, there are many ways to get to information. The red Options button takes users directly to the State Report Card, FAQs and other Accountability documents and reports.

	PARTMENT OF EDUCATION ning. Leadership. Service.	District Report Card 2021-2022	IND YOUR SCHOOL	
				Export to PDF
			🕮 📞 (605) 725-7111 ABOUT THE DIST	State Report Card Frequently Asked Questions
	Prior Year Report Cards			
The district report card highlights key performance areas that are aligned to South Dakota's school accountability system along with our or vision, mission, and goals set forth by the superintendent working with the Board of Education for ensuring that all students are "on-ti				Calculation Guide
	graduate high school and are	prepared to pursue their life goals, enrolling in college or achievi	ing their career aspirations.	School Improvement
	Long-Term Goals			
				NAEP Report
		ACADEMICS	SCHOOL QUALITY	Report Card Navigation Guide
		ACADEMICS	SCHOOL QUALITY	Accountability Tech Manual
	OVERALL STUDEN SCORE PERFORMA			SCHOOL SAFETY

If unsure of the names of schools in a district, click on the About the District Button to get a list of schools in the district with direct links to school report cards, a location map and other summary information about the district, student populations and programs.

South dakota DEPARTMENT OF EDUCATION Learning, Leadership, Service.	District Report Card 2021-2022	◄ FIND YOUR SCHOOL
vision, mission, and goals set	ights key performance areas that are aligned to South Dakot. forth by the superintendent working with the Board of Ed prepared to pursue their life goals, enrolling in college or achie	lucation for ensuring that all stude us are "on-track" to
OVERALL STUDENT SCORE PERFORMAN		SCHOOL QUALITY LEARNERS GRESS EDUCATOR   SCHOOL   SCHOOL QUALIFICATIONS   ENVIRONMENT   SAFETY
SCHOOL LOCATIONS	Grades Level	145 1 1 1 1 1 1 1 1 1 1 1 1 1 1 1 1 1 1

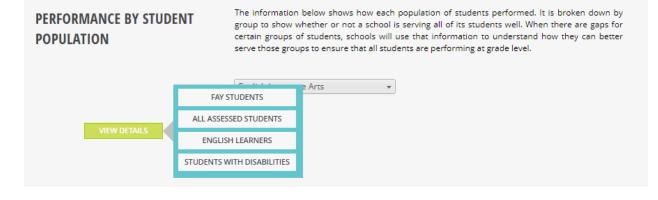
From the Overall Score page, users can dig into the data on a deeper level by clicking on the individual tabs under Academics and School Quality headings.

South dakota DEPARTMENT OF EDUCATION District Report Card 2021-2022	H FIND YOUR SCHOOL     OPTIONS     ■
The district report card highlights key performance areas that are aligned to South Dakota vision, mission, and goals set forth by the superintendent working with the Board of Ed graduate high school and are prepared to pursue their life goals, enrolling in college or achie	ucation for ensuring that all students are "on-track" to
	SCHOOL QUALITY LEARNERS EDUCATOR SCHOOL SAFETY QUALIFICATIONS

Student performance and progress data for English Language Arts and Mathematics are available now but Science data will not be released until January 2023.

DEPARTMENT OF EDUCATION Distri	ict Report Card 2021-2022	FIND YOUR SCHOOL	OPTIONS 🚍
vision, mission, and goals set forth by th		(605) 725-7111     ABOUT THE DIST OTA's school accountability system along with our d Education for ensuring that all students are "on-tr hieving their career aspirations.	istrict's
	ACADEMICS	SCHOOL QUALITY	
OVERALL STUDENT I STUDI SCORE PERFORMANCE PROG		SH LEARNERS EDUCATOR J SCHOOL ROGRESS QUALIFICATIONS ENVIRONMENT	SCHOOL SAFETY
STUDENT PERFORMANCE		te assessments for the subjects of English language 11, and science in grades 5, 8 and 11. Student is performed on the state assessments.	
<b>I</b> ⊗D	English Ma Language Arts	thematics Science	
X		*	
		VIEW DETAILS	
STUDENT PROGRESS		have made on the state assessments for English ior school year. It illustrates whether students are	
<b>I</b>	English Language Arts Ma	thematics English Learner On Track	s

When users see a View Details button, it is an indication that more data are available.



When users click on any of the choices displayed on a View Details button, the system will go to an Interactive Analysis dashboard where items may be viewed in either chart or table format. This dashboard contains data from 2019-20 (where available), 2020-21 and 2021-22. The dashboard allows users to explore the data using filters. The View Summary page will take the user back to the previous report card page. The View Expanded button will take users to a full page view of the chart or table.

#### INTERACTIVE ANALYSIS


Interactive analysis enables you to quickly explore the data by changing the rows and columns using the filters across the top of the panel. You can view the data as either a chart or a table.



When using the Interactive Analysis dashboards, users may customize the view by choosing different filters from the drop downs on the page. These filters are available in both chart or table views. One thing to note is that "All" means all subgroups, while "All Students" is a subgroup by itself.

Chart Table								
Academic Yea	r	Subj	ect			Test Taken		
(All)	~	English Language Arts	~	Reg	ular and Alterna	te	$\sim$	
Student Group		Grade L	evels			Compariso	n	
			CTCIS					
All Students: Performance	<u> </u>	All	~	D	istrict Current Ye	ear, State Currer	n V	
		Student Performance					4	2 :
			All Districts					
			All Students: Perfo	rmance				
			English Languag					
			Regular and Alte					
			All					
		2020-2021		2021-2	022			
Subgroup	Comparison							
All Students	District Current Year State Current Year							
	District Current Year							
Female	State Current Year							
Male	District Current Year							
	State Current Year							
Chart <b>Table</b>								
Academic Y	/ear	5	ubject			Test Tak	en	
2021-2022		English Language Arts	~	1	Regular and	Alternate	~	
					,			
Student Gro	qu	Grade	e Levels			Comparis	on	
All Students: Performance	~	All	~		District Curren	t Year, State Cur	ren 🗸	
		Student De fermen		. T-1-1-				
		Student Performan	ce (All Assessed	) lable				u" :
	Total Students	Number Students Tested	Percen	t Students Tested	Number St	udents Not Tested	Percent	Not Test

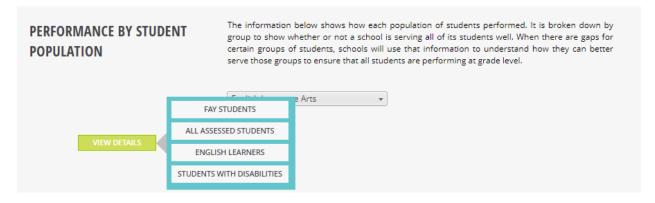
#### Step 1 – Choose District



Step 2 – Choose which Indicator to dig into

ACADEMICS		SCHOOL QUALITY
OVERALL	STUDENT   STUDENT   HIGH SCHOOL   COLLEGE AND   ENGLISH LEARNERS	EDUCATOR   SCHOOL   SCHOOL
SCORE	PERFORMANCE PROGRESS COMPLETION CAREER READINESS PROGRESS	QUALIFICATIONS ENVIRONMENT SAFETY

Step 3 – Scroll down until a section with View Details appears and choose an area to investigate. Keep in mind that Full Academic Year (FAY) students are the ones the district is held accountable for in the Student Performance measure. All Assessed students include all student who were tested during the testing window.



Data can be exported by clicking the View Expanded button and then by clicking the three small dots in the upper right-hand corner of the table.

INTERACTIVE       Interactive analysis enables you to quickly explore the data by changing the rows and columns using the filters across the top of the panel. You can view the data as either a chart or a table.       VIEW SUMMARY         VIEW EXPANDED       VIEW EXPANDED				
Chart Table			-	
Academic Year		Subject	Test Taken	
2021-2022 ~		English Language Arts $\sim$	Regular and Alternate ~	
Student Group		Grade Levels	Comparison	
All Students: Performance		All	District Current Year, State Curren V	
		Student Performance (All Assessed) Table		

Chart lable						
	Academ	iic Year	Subject	Te	st Taken	
2021-2022	~		English Language Arts 🗸 🗸	Regular and Alternate		
	Student G	iroup	Grade Levels	c	omparison	
All Students: Performance	÷		All ~	District Current Year, State Curren $\sim$		
			Student Performance (All Assessed	d) Chart		2
				PDF	Export	
			Al Students: Performance			
		English Language Arts				
		Regular and Alternate				
		BA I				
			2021-2022			
Subgroup	Comparison					

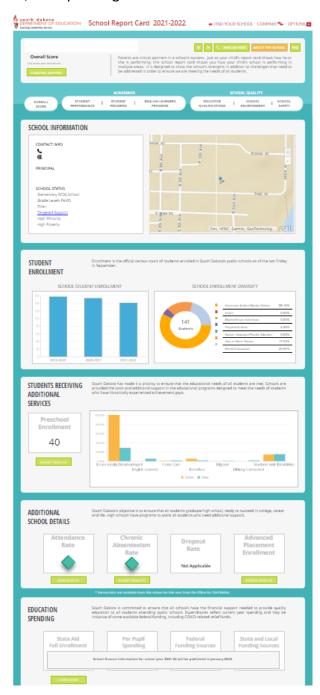
## **School Report Cards**

School level report cards can be navigated just like the district report cards. There are a few items that are available at the school level that the district level does not have.

On the Overall Score page, data are reported that indicates if a school has been identified for school support. New identifications have been calculated for 2021-22. SPI points are only being shown on the private report card this year.

south dakota DEPARTMENT OF EDUCATION Learning. Leadership. Service.	School Report Card 2021-2022	2 🛛 📢 FIND YOUR SCHOOL COMPARE 🔖 OPTIONS 🚍
Overall Score This school was identified for TARGETED SUPPORT	performing, this school report card shows yo	(605) 487-5243     ABOUT THE SCHOOL     FAQ     cess. Just as your child's report card shows how he or she is     u how your child's school is performing in multiple areas. It     addition to challenges that need to be addressed in order to     nts.
OVERALL STUDEN SCORE PERFORMA		SCHOOL QUALITY EDUCATOR I SCHOOL I SCHOOL QUALIFICATIONS I ENVIRONMENT SAFETY

The About the School page has information about the school, including the principal's name, school contact information and a location map for the school. The school status information also lets users know if the school participates in a Title I program, the grade levels served by the school, school support status, small or special school status, and the poverty and minority levels. Enrollment, services, and spending information are also available on this page.



## State Report Card

The state report card can be navigated like the school and district report cards and includes a few additional features like the message from the Secretary of Education for South Dakota.



Additional reports not available on the options menus for the school or district report cards are available on the state report card. These are reports such as *Access to Qualified Teachers and Data Download, which provides data reports* for indicators reported on the report card.

FIND YOUR SCHOOL	◀ FIND YOUR SCHOOL	
		Export to PDF
(605) 773-3134	ABOUT THE STA	Frequently Asked Questions
	ABOOT THE SIA	Prior Year Report Cards
cation system prepared for colleg		
s aspiration, the Department of E	School Improvement	
D-19 pandemic very well, it cou Report Card, you will see some	-	Long-Term Goals
Report Card data so parents, scho		
outcomes for all South Dakota students.		NAEP Report
		Report Card Navigation Guide
	Accountability Tech Manual	
Tiffany Sanderson, Secretary of Ec		Data Download

# Questions

If users need further guidance, please contact the South Dakota Department of Education at 605-773-3134 or 605-773-6400.