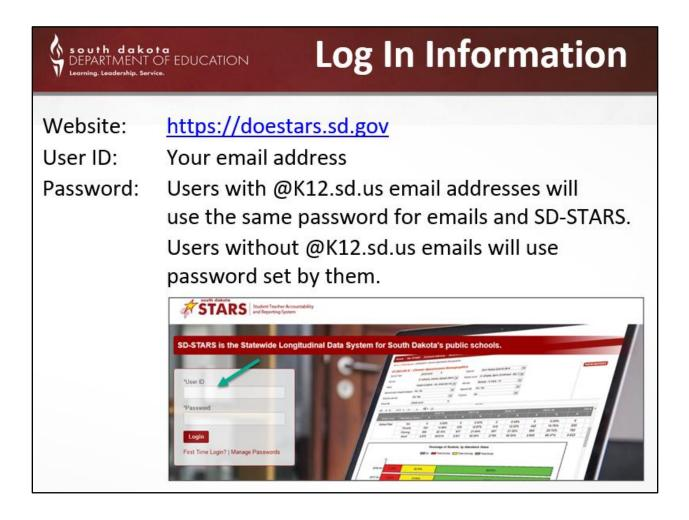


Private Report Card Navigation and Validation Guide 2022-2023 Updated July 2023

Private Report Card Access

There are two types of accountability permissions: school or district. Permissions are assigned by the district's STARS Account Manager. If STARS Account Managers have questions about SD-STARS accounts, login, or permissions, contact <u>STARSHelp@state.sd.us</u>.



Navigating the system

Once a user is logged in, the system will go to the screen below. From this page, users can access the report cards, STARS reports, and other content.



To access State, District and School level private report cards, click on Accountability > ESSA Report Card. Select the appropriate year.



Once open, users are on what we call the Scorecard Page. From here, users can choose a variety of ways to access the data.

STATE OF SOUTH DAKOTA 2022-2023 Report Card				DISTRIC All Dist	
School	Student Performance	Student Progress	College and Career Readiness	High School Completion	English Learners Progress
Aberdeen 08-1					
C.C. Lee Elementary - 05					
Central High School - 01					You should see just your
Holgate Middle School - 02					district, depending on the
Lincoln Elementary - 08					level of permissions that are set by your district.
May Overby Elementary - 09		hould see			
Mike Miller Elementary - 07	depend	ls in your ding on the	e level of		
New Beginnings - 89		ssions that your dist			
O.M. Tiffany Elementary - 11		,			
Simmons Elementary - 10					
Simmons Middle School - 03					
Rating Key 📃 N/A	0 - 25%	25	- 50%	50 - 75%	75 - 100% Points Possible

ST You can click on the district to see the district page, of the name of the school for the school page. Schoo Badlands District 99-9 Dwight D. Eisenhower Elem-23 Frederick Douglass HS-01 Gerald Ford Elem-24 Harry Truman Elem-22 Herbert Hoover Elem-21 Jimmy Carter Elem-25 Sally Ride MS-11 Wilma Rudolph MS-12	or or Perfor Pa Re	dent Stude mance Progr ges sources eractive Analysis You can na card pag	ent ess English Li School Er Educator School Sa	core I School Preformance Progress earners Progress nvironment Qualifications afety ny report	STRICT	School Environmen	• Overall Score
Rating Key 📃 N	/A	0 - 25%	25 - 50%	50 - 75%	75 - 100% Poin	its Possible	

3 | Page

Reports and pages can be accessed by clicking on the turquoise square icon. Below are screen shots of what can be accessed on each link. Note that navigation options may be slightly different among the district, high school, and elementary/middle school views. However, the general navigation is the same. (See the side-by-side graphics on Page 6 for more information.) Please contact the Accountability team if you have any issues navigating.

The "Pages" link allow access to navigate to each page of a school's report card from this initial page.

STATE OF SOUTH DAKOTA 2022-2023 Report Card			-	DISTRICT All Districts		•
School		Student Stude rformance Progre		Overal Score About the School Student Performance	School Environment	Overall Score
Sadiands District 99-9		Pages	-,	Student Progress English Learners Progress		
Owight D. Elsenhower Elem-23	1	Resources		School Environment		
Frederick Douglass HS-01		Interactive Analysis		Educator Qualifications School Safety		
Gerald Ford Elem-24						
Harry Truman Elem-22						

STATE OF SOUTH DAKOTA DISTRICT 2022-2023 Report Card All Districts Student Performance Student Progress Roster Viewer School Environment School Score adiands District 99-9 Pages Dwight D. Eisenhower Elem-23 Resources Interactive Analysis Frederick Douglass HS-01 Gerald Ford Elem-24 Harry Truman Elem-22

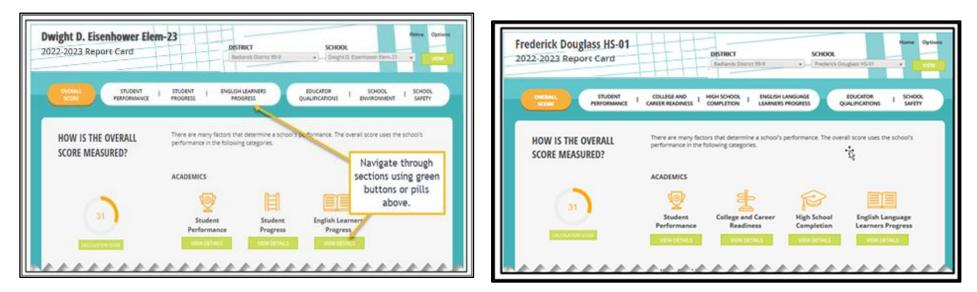
The "Resources" link allows you to go directly to the rosters:

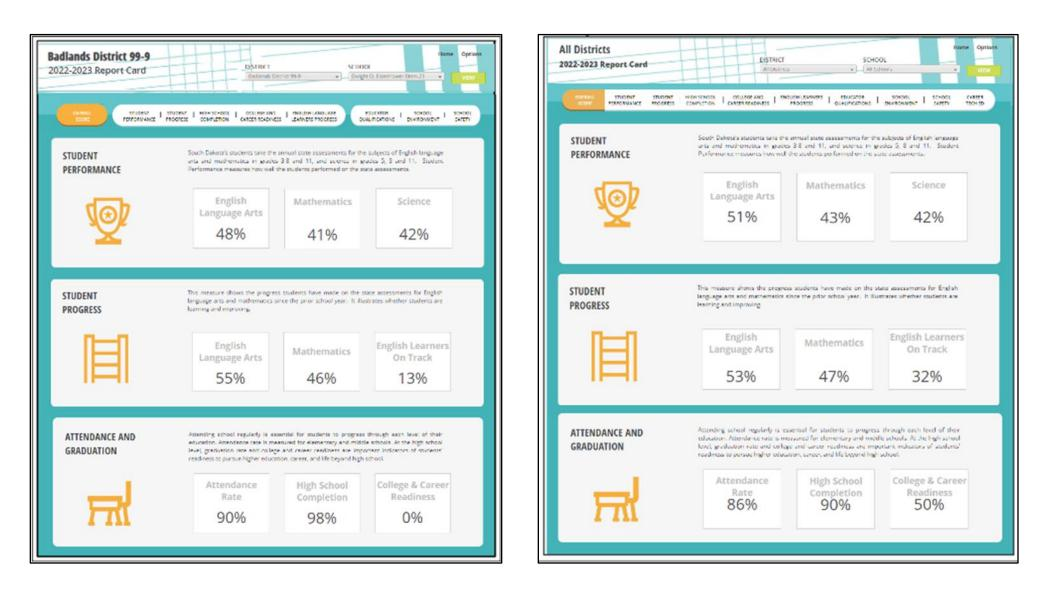
The "Interactive Analysis" link allows the user to navigate directly to an interactive analysis:

2022-2023 Report Card				目 -		8				
School			Student	Student Progress		High School Ince, Al Assessed	English	School Environment	Overall Score	
Bedends District 99-9		Ir	Pages	1		ance: English Learne ance: Full Academic				
Dwight D. Elsenhower Elem-23	8	1	Resources		Student Performance: Students with Disabilities					
Frederick Douglass HS-01		Π	Interactive Ar	eysa 🧃	Student Progres School Environm					
Gerald Ford Elem-24	8									
Harry Truman Elem-22										
Herbert Hoover Elem-21		t								


Different views for Report Cards

Elementary and middle/junior high schools have different indicators displayed on the pages than the high schools report card pages. Report cards are available at the school, district, and state levels. On the next page a district and state report card are displayed (About the district/state page).



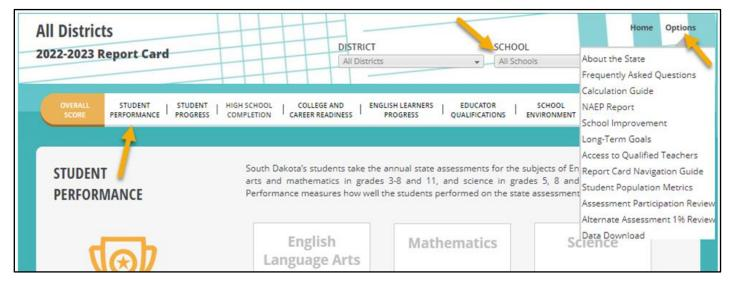


NOTE: When changing from one school to another, using the drop-down box "School", remember to click View after changing to another school. This refreshes the data to your new selection.



Overall Score Page

The Overall Score Page is the navigation starting point into the report card. From this page, data can be accessed in a variety of ways including (1) drop down menus, (2) the Home or Options menus or (3) the individual white oval indicator links (also called "pills"). These ovals go from white to orange to indicate the page you are currently viewing.



Tools for Validation

Different reports can be found by clicking on View Details and Student Roster. All reports can be exported to Excel. For Student Performance, a drop-down menu allows you to change subjects and choose between participation and proficiency. <u>Reminder: Science will not be available until January 2023.</u>

PERFORMANCE BY STUDENT POPULATION	The information below shows how each population of group to show whether or not a school is serving all certain groups of students, schools will use that info serve those groups to ensure that all students are perf	of its students well. When there are gaps for rmation to understand how they can better
VIEW DETAILS	Proficiency Proficiency Participation	• • • • • • • • • • • • • • • • • • •
STUDENT ROSTER	Female	56% 33929 Students
	Male	47% 35774 Students

Clicking on View Details will take you into the Interactive Analysis Dashboard where you can filter by academic year, measure, subgroup, and comparison.

All Districts 2022-2023 Report Card	DISTRICT All Districts	Home Options SCHOOL All Schools VIEW
OVERALL STUDENT STUDEN SCORE PERFORMANCE PROGRE		ICATOR SCHOOL SCHOOL CAREER FICATIONS ENVIRONMENT SAFETY TECH ED
ANALYSIS Table vie numbe calculations the year	teractive analysis enables you to quickly explore the main so ad columns using the filters across the top of the person of the person of the every provides the every provides the explosion of the s. Be sure to select (s) you wish to xamine. Subject Uiew Expande new tab with view of the English Language Arts	ed opens a ma wider
Student Group	Grade Levels	Comparison
All Students: Performance V	All Student Performance (All Assessed) Chart	State Current Year V

TER Student Perform	ance 🔹												VIE	W EXPAND	ED	EXPORT
trict	School	Grade Level				ccountal	bility Lev	/el	Stu	dent			1			
l)	* (Al)	+ (All)		(All)	*	(All)) (a	Search						
District	School	Student	Grade Level	Gender	Race Ethnicity	ED	B.	Former EL	Foster Care	Homeless	Long- Term EL	Migrant	Military Connecte	SWD	SWD EL	Full Acade Year (FAY
Total/Average/Mode				Male	White/Caucasian	25,784	3,903	727	542	533	1,353	233	1,056	10,865	601	70,75
	Total/Average/Mode			Male	White/Caucasian	37	1	0	82	0	1	0	0	52	0	121
	_			Female	American Indian/Alaska Native	0	0	0	1	0	0	0	0	1	0	1
				Female	White/Caucasian	0	0	0	0	0	0	0	0	1	0	1
				Male	American Indian/Alaska Native	0	0	0	0	0	0	0	0	0	0	1
				Female	American Indian/Alaska Native	0	0	0	0	0	0	0	0	0	0	1
				Female	Asian	0	1	0	1	0	1	0	0	0	0	1
				Female	American Indian/Alaska Native	0	0	0	0	0	0	0	0	0	0	1
				Male	White/Caucasian	0	0	0	1	0	0	0	0	1	0	0
				Female	American Indian/Alaska Native	0	o	0	1	0	0	0	0	0	0	1
				Male	White/Caucasian	0	0	0	0	0	0	0	0	0	0	1

Clicking the Student Roster button will open a roster dashboard with filtering & export features.

After clicking Export, the following screen will appear:

Student Performance Roster Export		
Export: Whole report 🗸	Export Header and Footer: Edit Custom Settings	
Excel with plain text	Excel options:	
O CSV file format	Export metric values as text	
Excel with formatting HTML	Export headers as text	
O Plain text Delimiter: Comma V	Excel with formatting options:	
	Place each page on a separate sheet	
 Export Report Title Export Page-By Information 		Select desired export
Export filter details		settings and select Export
Remove extra column: Automatic 🗸		Export
Expand all page-by fields		
		Export

Conclusion

There are many tools in the updated report card to aid districts in data reviews and decisions. Other resources that districts might find helpful may be accessed by going to the South Dakota Department of Education website.

Resources

DOE Website: <u>https://doe.sd.gov/</u>

SD-STARS: https://doestars.sd.gov/

Public Report Card: <u>https://sdschools.sd.gov/#</u>

DOE Accountability: http://doe.sd.gov/reportcard/